

Article

Features of the behavior of the barocaloric effect near ferroelectric phase transition close to the tricritical point

E.A. Mikhaleva ¹, I.N. Flerov ^{1,2}, M.V. Gorev ^{1,2}, V.S. Bondarev ^{1,2} and E.V. Bogdanov ^{1,3}

- ¹ Kirensky Institute of Physics, Federal Research Center KSC Siberian Branch, Russian Academy of Sciences, 660036 Krasnoyarsk, Russia; katerina@iph.krasn.ru (E.A.M.); flerov@iph.krasn.ru (I.N.F.); gorev@iph.krasn.ru (M.V.G.); vbondarev@yandex.ru (V.S.B.); evbogdanov@yandex.ru (E.V.B.)
- Institute of Engineering Physics and Radioelectronics, Siberian Federal University, 660074 Krasnoyarsk, Russia
- Institute of Engineering Systems and Energy, Krasnoyarsk State Agrarian University, 660049 Krasnoyarsk, Russia
- * Correspondence: flerov@iph.krasn.ru (I.N.F.)

Version December 24, 2019 submitted to Crystals

- Abstract: A detailed study of the effect of temperature and pressure on heat capacity, entropy
- and hysteresis phenomena near the ferroelectric phase transition in ammonium sulfate (AS) was
- performed. An analysis of experimental results within the framework of the phenomenological
- theory showed that taking into account the temperature-dependent part of the anomalous entropy
- leads to a significant increase in the barocaloric effect (BCE). The maximum values of extensive and
- intensive BCE near the tricritical point are outstanding: $\Delta S_{BCE}^{max} \approx 85 \text{ J/kgK}$, $\Delta T_{AD}^{max} \approx 12 \text{ K}$ and can be
- achieved at low pressure ~ 0.5 GPa.
- Keywords: polymorphic phase transformation; phase diagram; order-disorder phenomena; entropy;
- barocaloric effect

1. Introduction

12

15

16

17

21

22

Solids showing significant caloric effects (CE) associated with the reversible change in the temperature, ΔT_{AD} , and entropy, ΔS_{CE} , under variation of the external field are considered as promising solid refrigerants in alternative cooling cycles [1–9].

Until recently, little attention was paid to the barocaloric effect (BCE) in ferroelectrics [10–14]. Nevertheless, it was found that even at low pressures the extensive, ΔS_{BCE} , and intensive, ΔT_{AD} , effects can significantly exceed the parameters of the electrocaloric effect realized in high electric fields [10,13,14].

The most impressive results are associated with BCE in ferroelectrics: $(NH_4)_2SO_4$ (AS), and NH_4HSO_4 (AHS) [11,15]. The main reason for the significant BCE near the first-order phase transitions $Pnam \leftrightarrow Pna2_1$ and $Pc \leftrightarrow P1$ in AS and AHS, respectively, is due to the large values of entropy changes, ΔS_0 , and baric coefficients, dT/dp.

At the same time, the transformations in these compounds differ from each other by their closeness to the tricritical point characterized, in particular, by the relation between the jump in entropy, δS_0 , at the transition point, T_0 , and its total change, ΔS_0 . In accordance with the $\delta S_0/\Delta S_0$ values equal to 0.50 and 0.93 in AS and AHS, respectively, the phase transition in the former ferroelectric is significantly closer to tricritical point, where $\delta S_0/\Delta S_0=0$. Nevertheless, the value of δS_0 was found to be more sensitive to pressure in AHS, reaching zero at $p_{TCP}=0.18$ GPa, while for AS this value is about 0.36 GPa.

32

34

37

39

49

57

62

70

Due to strong difficulties of the accurate measurements of the heat capacity of solids under pressure, the pressure dependencies of the temperature dependent anomalous entropy below the transition temperatures, $\Delta S(T, p) = \Delta S_0 - \delta S_0$, are unknown in AS [11] and AHS [15]. This is the reason why BCE in both ferroelectrics was determined without taking into account the dependencies $\Delta S_0(T, p)$ [11,15].

Recently, calorimetric studies of the AS powder sample were performed by differential scanning calorimeter (DSC) [11]. In this case, it is difficult to obtain reliable information about the heat capacity $C_p(T)$, entropy S(T,p=0) as well as their anomalous contributions associated with the phase transition. That is why the analysis of extensive BCE in AS was performed only taking into account the pressure dependences $T_0(p)$ and $\delta S_0(p)$ [11]. On the other hand, it is evidently that the behavior and maximum values of BCE should be strongly sensitive to the dependencies S(T,p) and $\Delta S_0(T,p)$.

In the present paper, to get reliable information on the dependencies $C_p(T, p = 0)$, S(T, p = 0), $\delta S_0(p)$ and $\Delta S_0(T, p = 0)$ and as result on the extensive and intensive BCE, we performed studies of single crystal AS using an adiabatic calorimeter as the most accurate and sensitive calorimetric method. Such measurements avoided distortion of the temperature dependence of the anomalous entropy and smearing of its jump which was determined by the method of quasistatic thermograms. On the same sample the pressure dependencies $T_0(p)$ and $\delta S_0(p)$ were determined using differential thermal analysis under pressure.

For phase transitions of the first order close to the tricritical point, the pressure behavior of both entropies can be restored analyzing the dependencies S(T, p = 0), $\Delta S_0(T, p = 0)$, $\delta S_0(p)$ and $T_0(p)$ in the framework of the Landau phenomenological theory [16–18]. Such an analysis is impossible for AHS due to the almost complete absence at atmospheric pressure of temperature-dependent anomalous heat capacity below the transition $Pc \leftrightarrow P1$ [19]. In the case of AS, the relatively small value of $\delta S_0/\Delta S_0$ and the wide temperature range of the existence of $\Delta S(T, p = 0)$ [11,20] suggest the applicability of the thermodynamic theory to the description of the transformation $Pnam \rightarrow Pna2_1$.

2. Experimental methods

AS single crystals were grown at 40 °C from an aqueous solution of powder AS. XRD examination showed an absence of the secondary phases and revealed an orthorhombic symmetry consistent with the space group Pnam (Z=4) with the expected lattice parameters [21].

Heat capacity measurements were performed on a single crystal with dimensions $5 \times 5 \times 2.5 \text{ mm}^3$ by means of a homemade automated adiabatic calorimeter [22]. The inaccuracy in the heat capacity determination did not exceed (0.3–0.5)% over the whole temperature range investigated (80–280 K). Discrete and continuous heating was used to measure the heat capacity of the "sample + heater + contact grease" system. In the former case, the calorimetric step was varied from 0.5 to 3.0 K. In the latter case, the system was heated at rates dT/dt=0.1–0.3 K/min. The heat capacities of the heater and contact grease were determined in individual experiments.

Using home–made high–pressure chamber with multiplier [23], we performed differential thermal analysis (DTA) experiments to study the effect of hydrostatic pressure on temperature and entropy of the phase transition. Measurements were performed on a single crystal sample with dimensions of $2 \times 2 \times 2$ mm³. A pressure-transmitting medium was a mixture of silicon oil and pentane. In order to measure temperature T_0 and ΔC_p related to the phase transition, we used the copper–constantan and high–sensitive differential copper–germanium thermocouples, respectively. The pressure was measured by a manganin resistive sensor.

3. Results and discussion

The temperature dependence of the heat capacity $C_p(T)$ is shown in Figure 1(a). Anomaly associated with the phase transition was observed at $T_0 = 222.18 \pm 0.10$ K. In the vicinity of T_0 , investigations were carried out using a method of quasistatic thermograms with an average heating rate of $dT/dt = 6.5 \cdot 10^{-3}$ K/min. Figure 1(b) shows that the structural transformation is accompanied

81

82

84

85

87

88

89

90

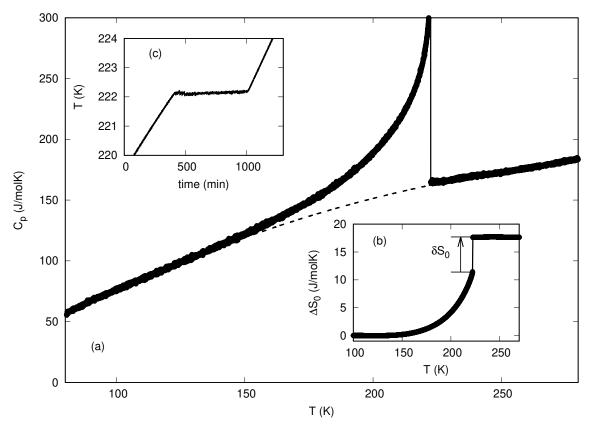


Figure 1. Temperature dependencies of (**a**) molar heat capacity and (**b**) anomalous entropy; (**c**) quasistatic thermogram near phase transition. The dashed line in (**a**) corresponds to the lattice heat capacity C_L .

by enthalpy jump $\delta H_0 = 1450 \pm 45$ J/mol without smearing due to the high quality of the single crystal sample.

Information on the integral entropy change of the phase transition was obtained by separating the anomalous, ΔC_p , and lattice, C_L , contributions to the total C_p using a simple model describing $C_L(T)$. The experimental data taken far from the transition point (T <145 K and T >230 K) were fitted using a linear combination of Debye and Einstein terms $C_L = K_D C_D + K_E C_E$, where

$$C_D(T) = 9R \left(\frac{T}{\Theta_D}\right)^3 \int_0^{\Theta_D/T} \frac{x^4 \exp(x)}{(\exp(x) - 1)^2} dx,\tag{1}$$

$$C_E(T) = 3R \left(\frac{\Theta_E}{T}\right)^2 \frac{\exp(\Theta_E/T)}{(\exp(\Theta_E/T) - 1)^2}$$
 (2)

and K_D , K_E , Θ_D , Θ_E are fitting parameters. The average deviation of the experimental data from the smoothed curve does not exceed 0.5%.

Figure 1(c) demonstrates the temperature behavior of entropy $\Delta S_0(T)$ associated with the phase transition in AS. Its total value $\Delta S_0 = \int \Delta C_p/T = 17.7 \pm 0.8$ J/molK agrees well with the value $3R \ln 2 = 17.3$ J/molK following from a model consideration of the $Pnam \leftrightarrow Pna2_1$ transition as an order-disorder process [24]. The entropy jump at T_0 , $\delta S_0 = \delta H_0/T_0 = 6.5 \pm 0.2$ J/molK, is much smaller than the value $\delta S_0 = 8.5$ J/molK determined by the less accurate DSC method [11].

Thus, in accordance with $\delta S_0/\Delta S_0$ =0.37, the transition in single crystal AS is much closer to the tricritical point in comparison with the powder sample ($\delta S_0/\Delta S_0=0.50$).

In order to determine the hysteresis corresponding to the equilibrium thermal conditions, dependence of T_0 on the heating/cooling rate was studied in a wide range of the value dT/dt =

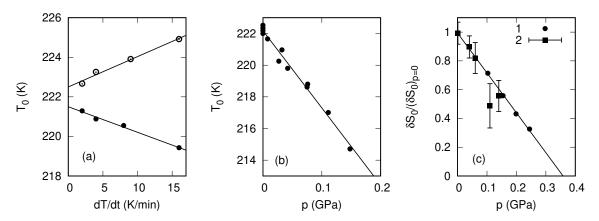


Figure 2. (a) Dependence of the phase transition temperature T_0 on the heating/cooling rate; (b) temperature-pressure phase diagram; (c) entropy jump δS_0 for the first order transition at different hydrostatic pressures.

 $\pm (2-16)$ K/min using differential scanning microcalorimeter (Figure 2(a)). The dependencies $T_0 \uparrow (dT/dt)$ and $T_0 \downarrow (dT/dt)$ were found linear. At the rate of $dT/dt = \pm 8$ K/min, thermal hysteresis $\delta T_0 \approx 3.5$ K is comparable to value (3.5 K) obtained at a scanning rate ± 10 K/min [11]. Extrapolation of the T(dT/dt) dependencies to dT/dt = 0 allows one to obtain the real values of temperature of the phase transition $T_0 \uparrow = 222.5$ K, $T_0 \downarrow = 221.5$ K and a strong decrease in the thermal hysteresis $\delta T_0 = 1$ K.

At ambient pressure, the anomaly of DTA signal was detected at about $T_0 = 223 \pm 1$ K which agrees well with value observed during measurements of the heat capacity. Figure 2(b) shows that an increase in pressure is accompanied by linear decrease in T_0 with the rate $dT_0/dp = -49 \pm 3$ K/GPa which is close to the value for powder sample obtained in Ref. [11].

Due to the limited sensitivity of DTA, the area under the DTA peak at T_0 represents the enthalpy δH_0 (entropy δS_0) jump at T_0 . The value of δS_0 decreases with pressure and reaches zero at \sim 0.36 GPa that corresponds to the pressure of the tricritical point, p_{TCP} (Figure 2(c)). On the other hand, it is unlikely that such a low pressure may affect the degree of disordering of structural elements in initial phase Pnam and as a result the total entropy change at the $Pnam \leftrightarrow Pna2_1$ transformation ΔS_0 remains constant.

Both BCE, ΔS_{BCE} and ΔT_{AD} , in AS could be determined by the previously used method [25] using data obtained in the present work on the heat capacity, T-p phase diagram, and temperature and pressure dependencies of ΔS_0 and δS_0 , respectively. However, as mentioned above, it was first necessary to restore the temperature dependencies of the anomalous entropy at various pressures taking into account the relationship between ΔS_0 and the order parameter.

Despite the fact that polarization occurs during the phase transition in AS, there is no consensus on whether it is the main order parameter [18,26,27]. There are a number of models describing the phase transition in ammonium sulfate [18], but all of them do not fully take into account the interaction between the three types of tetrahedral groups and do not adequately describe the entire set of crystal properties based on the values of spontaneous deformation and polarization. For example, the model of an improper ferroelectric transition in AS [26] assumes that a certain parameter η is the main order parameter connected bilinearly with polarization which is not a critical parameter. Authors [26] introduce an ordering parameter η of some atoms along the ferroelectric axis, which does not contribute to the polarization but plays the role of a trigger for the occurrence of the spontaneous polarization, into the potential function

$$\Delta\Phi = \frac{1}{2}\alpha\eta^2 + \frac{1}{4}\gamma\eta^4 + \frac{1}{6}\delta\eta^6 + \frac{1}{2}\chi P^2 + f\eta P + \dots$$
 (3)

As a result of a series of simple transformations, the potential (Equation 3) takes the following form

133

135

136

$$\Delta\Phi = A\eta^2 + B\eta^4 + C\eta^6,\tag{4}$$

where $A = A_T(T_0 - T_C) + A_T(T - T_0)$ and $T_C < T_0$ is the Curie temperature at which the inverse susceptibility is zero.

In accordance with the equation of state, $\partial \Delta \Phi / \partial \eta = 0$, the temperature dependence of the order parameter is as follows

$$\eta^2 = [-B + (B^2 - 3AC)^{1/2}]/3C \tag{5}$$

and graphically in coordinates η^2 and (T) looks like a parabola.

Given the relation between the jump in the order parameter at T_0 and the coefficients in Equation 5

$$\eta_0^2 = -(B/2C) = -2A_T(T_0 - T_C)/B,$$
(6)

the equation of state (Equation 5) can be represented as convenient for the analysis of experimental data

$$[\eta^2 - (2/3)\eta_0^2]^2 = [(1/3)\eta_0^2]^2 + A_T(T_0 - T)/3C.$$
(7)

Here, the value $(2/3)\eta_0^2$ corresponds to the ordinate of the vertex of the parabola at T^* .

Analysis in the framework of thermodynamic theory can be performed taking into account the relation between the order parameter and entropy, as well as their jumps [17,18]

$$\Delta S_0 = \partial \Delta \Phi / \partial T = A_T \eta^2; \ \delta S_0 = A_T \eta_0^2. \tag{8}$$

Figure 3(a) shows that in a wide temperature range below T_0 at p=0, the dependence $\Delta S_0(T)$ is quite satisfactorily described in the framework of the phenomenological theory with the following parameters: $T^* \approx 223.1$ K, $T_c \approx 218.5$ K, $\delta S_0 \approx 6.3$ J/molK.

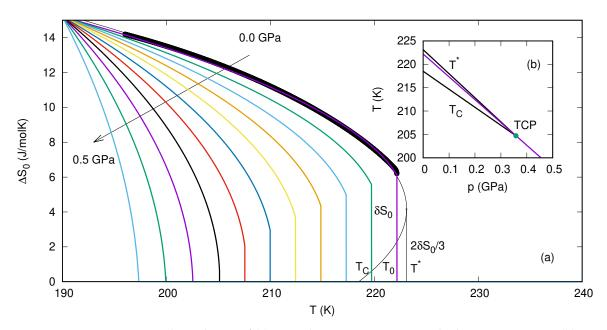


Figure 3. Temperature dependences of (a) anomalous entropy at various hydrostatic pressures; (b) refined T - p phase diagram.

The behavior of the function $\Delta S_0(T)$ under pressure up to 0.5 GPa was restored taking into account the dependencies $T_0(p)$ and $\delta S_0(p)$ (Figure 3(a)). In this case, the T-p phase diagram looks as shown in Figure 3(b). An increase in pressure leads to a decrease in the difference between temperatures T^* and T_C , which become equal to T_0 at $p=p_{TCP}$. As result at $p>p_{TCP}$, AS undergoes

144

145

147

152

153

157

a second-order transformation close to the tricritical point. However, in this case too, the Equations 5, 6 and 7 remain valid for the analysis of the function $\Delta S_0(T)$ [16,17].

It was recently found that thermal expansion of the crystal lattice can play a significant role in the formation of BCE [11,15,28]. Indeed, in accordance with Maxwell equation $(\partial S_L/\partial p)_T = -(\partial V_L/\partial T)_p$ the lattice contribution to the isothermal entropy change is proportional to volumetric thermal expansion coefficient β_L ,

$$\Delta S_L(T, p) = -\int_0^p (\partial V_L/\partial T)_p dp \approx -V_m \beta_L(T) p. \tag{9}$$

The molar volume, V_m , and $\beta_L(T)$ are weakly dependent on pressure, which was experimentally established in Ref. [11].

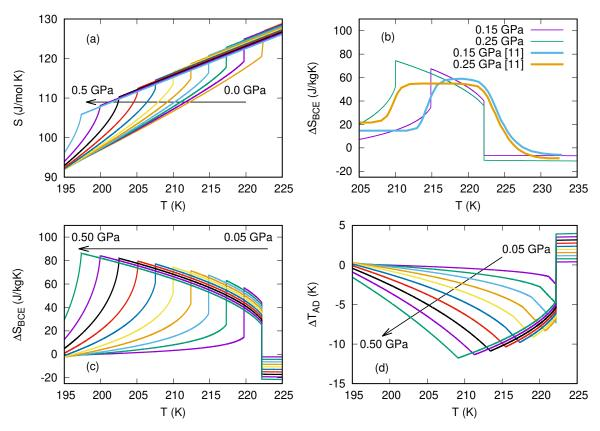


Figure 4. (a) Temperature dependencies of total entropy at different pressures; (b) comparison of extensive BCE obtained at $p \le 0.25$ GPa in this paper and in Ref. [11]; behavior of (c) barocaloric entropy and (d) adiabatic temperature change at pressures up to 0.5 GPa.

Taking into account that AS is characterized by rather large positive value of $\beta_L(T) = (1.0 - 1.5)10^{-4} \text{ K}^{-1}$ [11], temperature dependencies of the total entropy under different pressures were determined by summation of the lattice entropy, $S_L(T)$, and the anomalous contributions: $S(T, p) = S_L(T, 0) + \Delta S_L(T, p) + \Delta S_0(T, p)$ (Figure 4(a)).

The extensive BCE was determined by analyzing the temperature dependencies of the total entropy at different pressures: $\Delta S_{BCE} = S(T,p) - S(T,p=0)$. Figure 4(b) shows the data obtained in this paper and in Ref. [11] at relatively low pressures, $p \leq 0.25$ GPa. It can be seen that taking into account the temperature–dependent part of the anomalous entropy correctly determined using the adiabatic calorimeter leads to a significantly different behavior of $\Delta S_{BCE}(T)$ and to an increase in its maximum value at the same pressure. Moreover, the restoration of the behavior of anomalous entropy under pressure made it possible to analyze the dependencies $\Delta S_{BCE}(T)$ and $\Delta T_{AD}(T)$ at pressures close to p_{TCP} and higher (Figures 4(c) and 4(d)). To obtain correct information on the

behavior of the intensive BCE, plots of S(T, p) were analyzed based on the condition of constant entropy $S(T, p) = S(T + \Delta T_{AD}, p = 0)$.

Due to the negative total coefficient β in the region of the phase transition and $\beta_L > 0$ [11], BCE in AS consists of two contributions: inverse, $\Delta S_{BCE} > 0$, and conventional, $\Delta S_{BCE} < 0$, at $T < T_0$ and $T > T_0$, respectively. This is the reason why the inverse extensive BCE cannot reach the maximum value, which is equal to the total entropy of the phase transition. However, even at p = 0.5 GPa, the maximum values of $\Delta S_{BCE}^{max} \approx 85$ J/kgK and $\Delta T_{AD}^{max} \approx 12$ K are significantly higher in comparison with many materials undergoing phase transitions of various nature and considered as promising solid-state refrigerants [1,3,7,8,11]. Moreover, Figure 4 shows that in accordance with Equation 9, the jump of the conventional BCE associated with the contribution of the crystal lattice is proportional to the pressure.

170 4. Conclusions

159

160

162

163

164

165

167

168

169

171

172

173

177

178

182

183

In conclusion, this letter demonstrates that the most correct information on BCE in materials undergoing phase transitions close to the tricritical point can be achieved by using heat capacity data obtained using adiabatic calorimeter. Analysis of these data for AS in the framework of the phenomenological theory, together with the dependencies T(p), $\delta S(p)$, T(dT/dt) determined in this paper, allowed: 1) to restore the magnitude and behavior under pressure of the entropy associated with the phase transition; 2) to build a detailed T-p phase diagram showing the behavior of characteristic temperatures: T^* , T_C and T_0 and, as a result, a change in hysteresis phenomena under pressure up to the tricritical point. It was shown that taking into account the temperature dependent anomalous entropy leads to a strong increase in the maximum values of ΔS_{BCE}^{max} and ΔT_{AD}^{max} , as well as to a significant change in the temperature and pressure dependences of extensive and intensive BCE as compared to the case when only the behavior of the entropy jump was analyzed[11]. Even at low pressure $p \leq 0.5$ GPa, AS demonstrates BCE parameters that are comparable and/or even exceed the same parameters for materials considered to be promising solid-state refrigerants [1,3,7,8,11].

Author Contributions: Investigation, V.S.B and E.V.B; Conceptualization, I.N.F.; Formal analysis, E.A.M.; Writing
 Original draft preparation, M.V.G.

Funding: The reported study was supported by the Russian Science Foundation (Project no.19-72-00023).

Conflicts of Interest: The authors declare no conflict of interest.

188 Abbreviations

The following abbreviations are used in this manuscript:

AS ammonium sulfate

191 BCE barocaloric effect

DTA differential thermal analysis

192 References

- 1. GschneidnerJr, K. A.; Pecharsky, V. K.; Tsokol, A. O. Recent developments in magnetocaloric materials *Rep. Prog. Phys.* **2005**, *68*, 1479-1539.
- Brown, J. S.; Domanski, P. A. Review of alternative cooling technologies. *Applied Thermal Engineering* 2014,
 64, 252 262.
- Moya, X.; Kar-Narayan, S.; Mathur, N. D. Caloric materials near ferroic phase transitions. *Nat. Mater.* **2014**, 13, 439–450.
- Plaznik, U.; Vrabelj, M.; Kutnjak, Z.; Malič, B.; Poredoš, A.; Kitanovski, A. Electrocaloric cooling: The
 importance of electric-energy recovery and heat regeneration. Europhysics Letters 2015, 111, 57009.
- 5. Kitanovski, A.; Plaznik, U.; Tomc, U.; Poredoš, A. Present and future caloric refrigeration and heat-pump technologies. *Int. J. Refrigeration* **2015**, *57*, 288 298.

- Liu, Y.; Scott, J. F.; Dkhil, B. Some strategies for improving caloric responses with ferroelectrics. *APL Materials* 204
 2016, 4, 064109.
- Mañosa, L.; Planes, A. Materials with giant mechanocaloric effects: Cooling by strength. *Adv. Mater.* 2017,
 206
 1603607.
- Zarkevich, N. A.; Johnson, D. D.; Pecharsky, V. K. High-throughput search for caloric materials: the CaloriCool approach. *J. Phys. D: Appl. Phys.* **2017**, *51*, 024002.
- 9. Michaelis, N.; Welsch, F.; Kirsch, S.-M.; Schmidt, M.; Seelecke, S.; Schütze, A. Experimental parameter identification for elastocaloric air cooling. *Int. J. Refrigeration* **2019**, *100*, 167 174.
- ²¹¹ 10. Mikhaleva, E. A.; Flerov, I. N.; Gorev, M. V.; Molokeev, M. S.; Cherepakhin, A. V.; Kartashev, A. V.; Mikhashenok, N. V.; Sablina, K. A. Caloric characteristics of PbTiO₃ in the temperature range of the ferroelectric phase transition. *Phys. Solid State* **2012**, *54*, 1832–1840.
- Lloveras, P.; Stern-Taulats, E.; Barrio, M.; Tamarit, J.-L.; Crossley, S.; Li, W.; Pomjakushin, V.; Planes, A.;
 Mañosa, L.; Mathur, N. D.; Moya, X. Giant barocaloric effects at low pressure in ferrielectric ammonium sulphate. *Nat. Commun.* 2015, 6, 8801.
- ²¹⁷ 12. Khassaf, H.; Patel, T.; Alpay, S. P. Combined intrinsic elastocaloric and electrocaloric properties of ferroelectrics. *J. Appl. Phys.* **2017**, 121, 144102.
- Liu, Y.; Wei, J.; Janolin, P.-E.; Infante, I. C.; Lou, X.; Dkhil, B. Giant room-temperature barocaloric effect and pressure-mediated electrocaloric effect in BaTiO₃ single crystal. *Appl. Phys. Lett.* **2014**, *104*, 162904.
- Mikhaleva, E. A.; Flerov, I. N.; Bondarev, V. S.; Gorev, M. V.; Vasiliev, A. D.; Davydova, T. N. Electrocaloric and barocaloric effects in some ferroelectric hydrosulfates and triglycinesulfate. *Ferroelectrics* **2012**, *430*, 78–83.
- ²²⁴ 15. Gorev, M. V.; Mikhaleva, E. A.; Flerov, I. N.; Bogdanov, E. V. Conventional and inverse barocaloric effects in ferroelectric NH₄HSO₄. *J. Alloys and Compounds* **2019**, *806*, 1047 1051.
- 226 16. Landau, L. D.; Lifshitz, E. M. Statistical Physics, 3rd Edition, Vol. 5; Butterworth-Heinemann, 1980.
- ²²⁷ 17. Aleksandrov, K. S.; Flerov, I. N. Ranges of applicability of thermodynamic theory of structural phase transitions near the tricritical point. *Sov. Phys. Solid State* **1979**, *21*, 195–200.
- 229 18. Aleksandrov, K. S.; Beznosikov, B. V. Strukturnye fazovie perehody v kristallah (Semeistvo sulfata kaliya);
 230 Novosibirsk: Nauka, 1993.
- Mikhaleva, E.; Flerov, I.; Kartashev, A.; Gorev, M.; Bogdanov, E.; Bondarev, V. Thermal, dielectric and
 barocaloric properties of NH₄HSO₄ crystallized from an aqueous solution and the melt. *Solid State Sciences* 2017, 67, 1–7.
- Hoshino, S.; Vedam, K.; Okaya, Y.; Pepinsky, R. Dielectric and thermal study of $(NH_4)_2SO_4$ and $(NH_4)_2BeF_4$ transitions. *Phys. Rev.* **1958**, *11*, 405–412.
- Shmyt'ko, I. M.; Afonikova, N. S.; Torgashev, V. I. Anomalous states of the structure of $(NH_4)_2SO_4$ crystals in the temperature range 4.2–300 K. *Phys. Solid State* **2002**, *44*, 2309–2317.
- 238 22. Kartashev, A. V.; Flerov, I. N.; Volkov, N. V.; Sablina, K. A. Adiabatic calorimetric study of the intense magnetocaloric effect and the heat capacity of (La_{0.4}Eu_{0.6})_{0.7}Pb_{0.3}MnO₃. *Phys. Solid State* **2008**, *50*, 2115–2120.
- Flerov, I. N.; Gorev, M. V.; Fokina, V. D.; Bovina, A. F.; Laptash, N. M. Calorimetric and X-ray diffraction studies of the (NH₄)₃WO₃F₃ and (NH₄)₃TiOF₅ perovskite-like oxyfluorides. *Physics of the Solid State* **2004**, 46, 915–921.
- 24. O'Reilly, D. E.; Tsang, T. Order–disorder transition in ferroelectric ammonium sulfate. *The Journal of Chemical Physics* **1969**, 50, 2274–2275.
- 25. Gorev, M. V.; Flerov, I. N.; Bogdanov, E. V.; Voronov, V. N.; Laptash, N. M. Barocaloric effect near the structural phase transition in the Rb₂KTiOF₅ oxyfluoride. *Phys. Solid State* **2010**, 52, 377–383.
- ²⁴⁷ 26. Kobayashi, J.; Enomoto, Y.; Sato Y. A phenomenological theory of dielectric and mechanical properties of improper ferroelectric crystals. *Phys Stat. Solidi* (b) **1972**, *50*, 335–343.
- 27. Romanyuk, N. A.; Gaba, V. M.; Ursul, Z. M. Optic and temperature anomalies of ammonium sulfate in phase transitions. *Ukr. Fiz. Zh.* **1988**, 33, 1381–1388.
- ²⁵¹ 28. Flerov, I.; Gorev, M.; Kartashev, A.; Pogorel'tsev, E.; Laptash, N. Heat capacity, thermal expansion and barocaloric effect in fluoride K₂TaF₇. *J. Mat. Sci.* **2019**, *54*, 14287–14295.
- © 2019 by the authors. Submitted to *Crystals* for possible open access publication under the terms and conditions of the Creative Commons Attribution (CC BY) license (http://creativecommons.org/licenses/by/4.0/).